

## **Guideline for VISA Application for International Student**

### **IMPORTANT:**

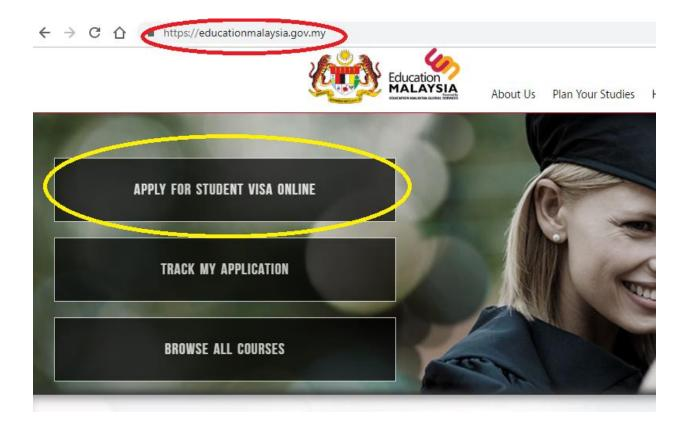
- 1. Please note that you need to apply for the student pass at least three (3) months before the commencement of your studies.
- 2. Student are advice to purchase flight ticket only after obtaining your Visa Approval Letter from Education Malaysia Global Services/Malaysian Immigration either via email or mail.

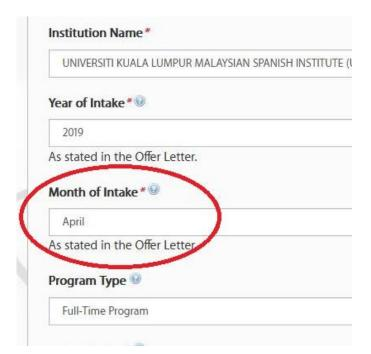
## ONLINE APPLICATION THROUGH EMGS WEBSITE

Universiti Kuala Lumpur (UniKL) welcoming you to as our Postgraduate Student. To expedite the Visa application, please follow these instructions:

## **STEP 1: COMPLETE YOUR DOCUMENTS AND STUDENT PASS APPLICATION**

Please log on to the public portal at <a href="https://educationmalaysia.gov.my">https://educationmalaysia.gov.my</a> and CREATE the application form.





\*You are advised to fill the MONTH OF INTAKE 3 months from the commencement of your Offer Letter

#### Note:

- a. If you have the Malaysia Embassy /Consulate in your country; please select the nearest Malaysia embassy where you can obtain the Single-entry Visa (SEV).
- b. If your country doesn't have Malaysia embassy, please select the nearest country and student will apply Visa on Arrival for Student (VOAS) at the Kuala Lumpur International Airport/ Entry point

## **STEP 2: MAKE PAYMENT FOR VISA PROCESSING FEE**

Once your online application is completed, you will need to pay the visa processing fee (Note: This does not include the Student Pass and Multiple Entry Visa fees). Please refer to the EMGS Website for further details on insurance benefit at this link: <a href="http://educationmalaysia.gov.my/index.php/get-started/medical-and-health-insurance.html">http://educationmalaysia.gov.my/index.php/get-started/medical-and-health-insurance.html</a>

\*\*\*Please noted that you also need to email a copy of payment submission to CLD Department UniKL Chancellery: <u>issd@unikl.edu.my</u>

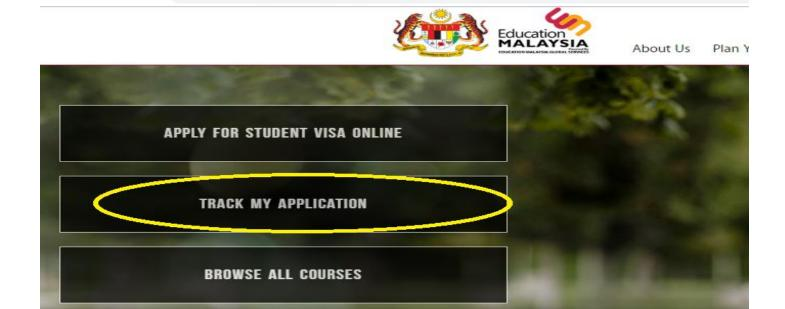
Please follow the instructions and make exact payment based on the amount mentioned in the EMGS portal. We highly recommend that you choose the payment option using:

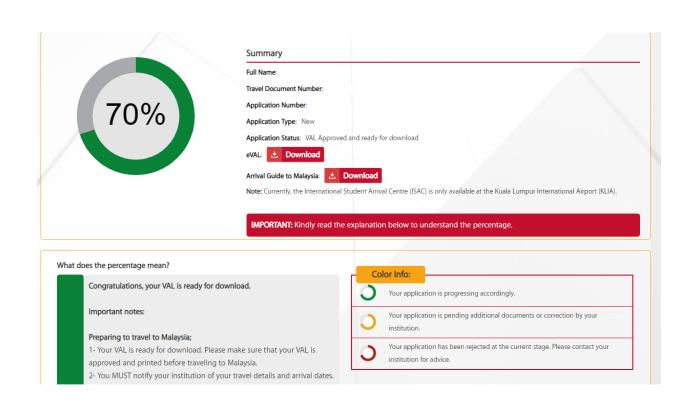
Account Name	EMGS Escrow Account 1
Account Number	514057662341
Swift Code	MBBEMYKLXXX
Bank	MALAYAN BANKING BERHAD (MAYBANK)
Bank Address	Lot 1.01 Ampang Park, Jalan Ampang 50450, Kuala Lumpur

#### **STEP 3: CHECK YOUR VISA APPLICATION STATUS**

→ C 🏠 🗎 https://educationmalaysia.gov.my

You may check the status of your visa application [after two (2) week of submission] via <a href="http://educationmalaysia.gov.my">http://educationmalaysia.gov.my</a>





\*\*Once your application at EMGS is completed and approved by Malaysian Immigration Department, you will receive an email from UniKL International Student Services Department (ISSD) on the notification about your Visa Approval Letter.

#### **STEP 4 ON ARRIVAL IN MALAYSIA**

- i. All new international students who arrive in Malaysia with a valid pass MUST be cleared through airport immigration by the university representative.
- ii. Please note that you need to fill up the arrival form that will be shared by UniKL International Student Services Department (ISSD) and the form need to be submitted to UniKL International Student Services Department (ISSD) (<u>issd@unikl.edu.my</u>) **7 days before** your scheduled arrival date.
- iii. Once you have arrived in Malaysia, the university representative will wait for you at the immigration counter to assist you for airport immigration clearance. At the immigration counter you will receive an endorsement or entry stamp that permitted you to remain in Malaysia for **30** days from the date of entry while waiting for the university to process your student pass.
- iv. Therefore, **within the first week of your arrival**, you need to complete the processes below before getting the endorsement of Student Pass.
  - a. Undergo a post medical at EMGS Panel Clinics in Malaysia : <a href="https://educationmalaysia.gov.my/how-to-apply/medical-screening/registered-malaysian-clinic.html">https://educationmalaysia.gov.my/how-to-apply/medical-screening/registered-malaysian-clinic.html</a>
  - b. Report and register yourself to Institute of Postgraduate Studies
  - c. Submit the following documents to UniKL International Student Services Department (ISSD) (Level 3) to facilitate with your Student Pass Sticker.

# **LIST OF POSTGRADUATE PROGRAMME IN UNIKL**

## A. MASTER PROGRAMME

NO.	PROGRAMME IN BAHASA MALAYSIA	PROGRAMME IN ENGLISH
1.	Sarjana Pengurusan	Master of Management (by Research)
2.	Sarjana Pentadbiran Perniagaan	Master of Business Administration
3.	Sarjana Pentadbiran Perniagaan (Keusahawanan)	Master of Business Administration (Entrepreneurship)
4.	Sarjana Teknologi Kejuruteraan (Elektrik dan Elektronik) (Penyelidikan) – Sepenuh Masa dan Separuh Masa	Master of Engineering Technology (Electrical and Electronics) (by research) – Full Time and Part Time
5.	Ijazah Sarjana Teknologi Kejuruteraan (Pembuatan)	Master of Engineering Technology (Manufacturing)
6.	Ijazah Sarjana Pengurusan Pembuatan	Master in Manufacturing Management
7.	Sarjana Teknologi Kejuruteraan (Mekanikal)	Master of Engineering Technology (Mechanical)
8.	Sarjana Teknologi Kejuruteraan (Automasi Industri)	Master of Engineering Technology (Industrial Automation)
9.	Ijazah Sarjana Teknologi Kejuruteraan (Kejuruteraan Kimia)	Master of Engineering Technology (Chemical Engineering)
10.	Ijazah Sarjana Teknologi Maklumat (Penyelidikan)	Master of Information Technology (by Research)
11.	Ijazah Sarjana Sains Komputer	Master in Computer Science
12.	Sarjana Sains Perubatan	Master Medical Science
13.	Sarjana Farmasi	Master of Pharmacy
14.	Sarjana Sains Kesihatan Awam	Master of Science Public Health
15.	Sarjana Kesihatan Awam	Master of Public Health
16.	Sarjana Teknologi Kejuruteraan (Aeroangkasa)	Master of Engineering Technology (Aerospace)
17.	Sarjana Operasi Maritim dan Pengurusan	Master of Maritime Operations and Management
18.	Sarjana Kejuruteraan Kualiti dan Pengurusan	Master of Quality Engineering and Management

## B. Phd PROGRAMME

NO.	PROGRAMME IN BAHASA MALAYSIA	PROGRAMME IN ENGLISH
1.	Doktor Falsafah (Pengurusan)	Doctor of Philosophy (Management)
2.	Doktor Falsafah Kejuruteraan Elektrikal dan Elektronik	Doctor of Philosophy (Electrical & Electronic Engineering)
3.	Doktor Falsafah (Pembuatan)	Doctor of Philosophy (Manufacturing)
4.	Doktor Falsafah (Automasi Industri)	Doctor of Philosophy (Industrial Automation)
5.	Doktor Falsafah (Mekanikal)	Doctor of Philosophy (Mechanical)
6.	Doktor Falsafah (Kejuruteraan Kimia)	Doctor of Philosophy (Chemical Engineering)
7.	Doktor Falsafah (Teknologi Maklumat)	Doctor of Philosophy (Information Technology)
8.	Doktor Falsafah Kesihatan Awam	Doctor of Public Health
9.	Doktor Falsafah (Farmasi)	Doctor of Philosophy (Pharmacy)
10.	Doktor Falsafah (Sains Perubatan)	Doctor of Philosophy (Medical Science)
11.	Doktor Falsafah (Aeroangkasa)	Doctor of Philosophy (Aerospace)